

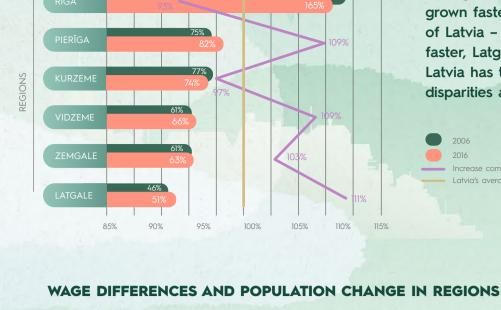
REGIONAL POLICY 2021-2027 - BASIS FOR **INVESTMENTS* IN DEVELOPMENT OF**

TERRITORIES

*INCLUDING FOR PLANNING EU FUNDS FINANCING FOR 2021-2027

Annual GDP per capita in planning regions compared to the country's GDP per capita

REGIONAL DEVELOPMENT TRENDS

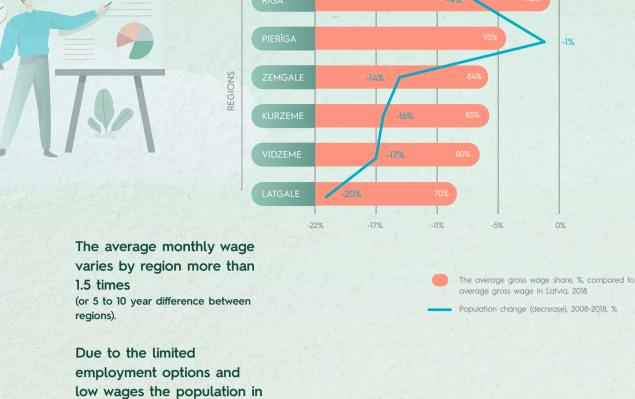


of Latvia - Zemgale has grown by 3% faster, Latgale - even by 11% faster. Latvia has the third largest regional disparities among the OECD countries. Increase compared to the Latvia's average GDP per capita 2006-2016

During the past 10 years regions have grown faster than the national average

Latvia's average GDP per capita

120%



the regions has declined by up to 20% largely by emigration of inhabitants

GOAL

to provide solutions according to specificities of each territory for development of settlement and living environment

to strengthen the internal and external competitiveness of regions,

To create preconditions to development of economic potential of all regions and decrease of regional disparities:

REGIONAL DEVELOPMENT MODEL -GOALS AND SUB-GOALS THE NECESSARY INVESTMENT DURING OF GUIDELINES, %" THE SEVEN YEAR PERIOD







Improvement of the

business environment

in regions



Improvement of the

efficiency of public services

in regions



Public administration

capacity and public participation



Municipality's

support

set for businesses



Support for attracting

highly qualified

workforce in regions

Support for

energy efficiency of

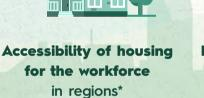
municipal buildings

Investments

in fixed assets

for development of







Support for pre-school

education and

childcare service



Improvement of

conditions for national

government loans for

municipalities

* Within the framework of the housing policy a support instrument appropriate to the situation in Latvia will be developed to ensure complex access to housing.

Improvement of

road network

infrastructure

Accessibility and operation

of joint customer service

centres



Support for

regional projects

Creation and

operation of

regional innovation

and knowledge

platform

for support in terms

of wages in Latgale

region

Sustainable

development

of public outdoor space





its acquiring possibilities

EU funds

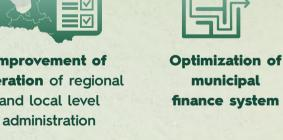
254 840 667 €

Private sector





IMPLEMENTATION



goals

TOOLS FOR IMPLEMENTING REGIONAL POLICY GUIDELINES:

PLANNED MEASURES FOR BUILDING PUBLIC



Municipal

budgets



Development of the



Regional project

programme

1 104 832 530 € Funding of tools of EU policies and other foreign * It is planned to divide the funding between regions according to GDP per capita, providing more funding to regions with lower GDP per capita. For

Other foreign financial sources

(Norway grants, **Latvian-Swiss Cooperation**

Programme)

municipalities in regions a project competition will be organized. It is planned to also provide funding for regional level projects (provisionally 30%)

and have a higher pay job Improved living conditions well organized public space, better housing accessibility, more accessible

POPULATION Wider employment opportunities,

363 811 375 €

State budget

BENEFITS

and qualitative services Better chances to participate in improving the municipality's development, implementing local initiatives

workplaces and services etc.

including opportunities to work remotely

Support is provided (both advisory and financial) for development of enterprise and innovation Less bureaucracy



EIROPAS SAVIENĪBA Eiropas Sociālais

IEGULDĪJUMS TAVĀ NĀKOTNĒ

BUSINESSES

according to the needs of

The necessary infrastructure is provided, thus giving the opportunity for the businesses to invest more in their

523 714 286 €

Municipal budget

financial assistance*

development, technologies and

enterprises etc.

equipment

The necessary specialists are provided

Better mobility opportunities to reach

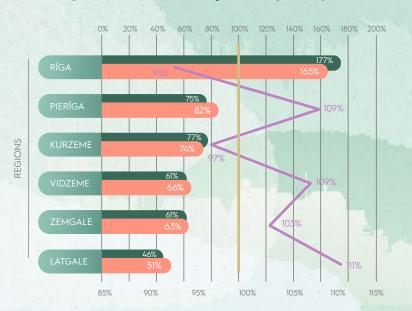


REGIONAL POLICY 2021-2027 - BASIS FOR INVESTMENTS* IN DEVELOPMENT OF TERRITORIES

*INCLUDING FOR PLANNING EU FUNDS FINANCING FOR 2021-2027

REGIONAL DEVELOPMENT TRENDS

Annual GDP per capita in planning regions compared to the country's GDP per capita

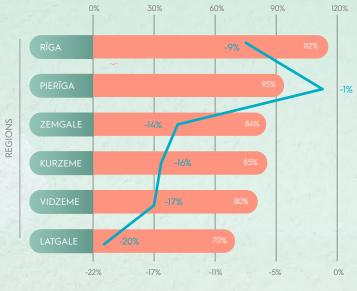


During the past 10 years regions have grown faster than the national average of Latvia – Zemgale has grown by 3% faster, Latgale – even by 11% faster. Latvia has the third largest regional disparities among the OECD countries.

Increase compared to the Latvia's average GDP per capita 2006-2016 Latvia's average GDP per capita

WAGE DIFFERENCES AND POPULATION CHANGE IN REGIONS





The average monthly wage varies by region more than 1.5 times (or 5 to 10 year difference between regions).

Due to the limited employment options and low wages the population in the regions has declined by up to 20% largely by emigration of inhabitants The average gross wage share, %, compared to average gross wage in Latvia, 2018

Population change (decrease), 2008-2018, %

To create

preconditions to

development of economic potential of all regions and decrease of regional disparities:

to strengthen

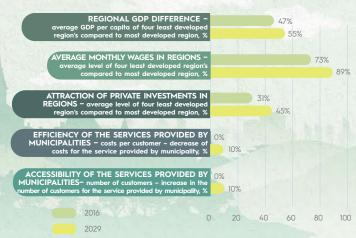
the internal and external competitiveness of regions,

to provide


solutions according to specificities of each territory for development of settlement and living environment



GOALS AND SUB-GOALS OF GUIDELINES, %"



REGIONAL DEVELOPMENT MODEL – THE NECESSARY INVESTMENT DURING THE SEVEN YEAR PERIOD



HOW TO REACH THESE GOALS?



1.

Improvement of the business environment in regions

2.

Improvement of the efficiency of public services in regions

3.

Public administration capacity and public participation

SOLUTIONS TO REACH THESE GOALS

PLANNED TOOLS FOR MUNICIPALITIES FOR IMPROVEMENT OF BUSINESS ENVIRONMENT IN REGIONS



Development of business support infrastructure



Improvement of real estate regulation



Support for regional projects



Investments
in fixed assets
for development of
existing/new products
and services



Municipality's support set for businesses



Improvement of conditions for national government loans for municipalities



Creation and operation of regional innovation and knowledge platform

PLANNED SUPPORT FOR ATTRACTION HUMAN RESOURCES IN THE REGIONS



Support for attracting highly qualified workforce in regions



Accessibility of housing for the workforce in regions*



Remigration support measures



Tax solutions for support in terms of wages in Latgale region

* Within the framework of the housing policy a support instrument appropriate to the situation in Latvia will be developed to ensure complex access to housing.

PLANNED MEASURES FOR IMPROVEMENT OF SERVICE EFFICIENCY ACCORDING TO THE DEMOGRAPHIC CHALLENGES



Support for energy efficiency of municipal buildings



Support for pre-school education and childcare service



Improvement of road network infrastructure



Sustainable development of public outdoor space



Smart municipalities improvement of
service efficiency



Accessibility and operation of joint customer service centres

PLANNED MEASURES FOR BUILDING PUBLIC ADMINISTRATION CAPACITY AND PUBLIC PARTICIPATION



Capacity building of municipalities and planning regions



Improvement of operation of regional and local level administration



Optimization of municipal finance system



Development of the regulatory framework for the state budget grant for co-financing municipal EU fund projects



Expanding the range of territorial statistics and its acquiring possibilities



Involvement of wider public in achieving regional policy goals



Modernization of municipality administrative processes and service provision processes

IMPLEMENTATION

TOOLS FOR IMPLEMENTING REGIONAL POLICY GUIDELINES:

EU funds

Regional project programme

Municipal budgets

Other foreign financial sources

(Norway grants, Latvian-Swiss Cooperation Programme)

THE NECESSARY FUNDING TO REACH THE GOALS

SET BY THE REGIONAL POLICY GUIDELINES AND IMPLEMENT THE PLANNED MEASURES

TOGETHER MAKE UP

2 187 198 857 €

254 840 667 €

363 811 375 €

523 714 286 €

1 104 832 <u>530 €</u>

Private sector

State budget

Municipal budget

Funding of tools of EU policies and other foreign financial assistance*

* It is planned to divide the funding between regions according to GDP per capita, providing more funding to regions with lower GDP per capita. For municipalities in regions a project competition will be organized. It is planned to also provide funding for regional level projects (provisionally 30%)

BENEFITS

POPULATION



Wider employment opportunities, including opportunities to work remotely and have a higher pay job

Improved living conditions – well organized public space, better housing accessibility, more accessible and qualitative services

Better chances to participate in improving the municipality's development, implementing local initiatives

Better mobility opportunities to reach workplaces and services etc.

The necessary infrastructure is provided, thus giving the opportunity for the businesses to invest more in their development, technologies and equipment

Support is provided

(both advisory and financial) for development of enterprise and innovation

Less bureaucracy

The necessary specialists are provided according to the needs of enterprises etc.



