

European Union | European Regional Development Fund



On the third call

Verena Priem

Policy Officer | Interreg Europe Joint Secretariat

v.priem@interregeurope.eu

22 February 2017 | National Info Day Riga





- Terms of reference
- Reminder on the assessment
- Lessons learnt from previous calls
- Conclusion




TERMS OF REFERENCE

Terms of reference: main features



Timing:

- Opening: 1 March 2017 (online system open)
- Closing: 30 June 2017 (midday Paris time)
- November 2016: assistance to applicants launched
- Early 2018 expected start of projects



Thematic scope:

- No restrictions: open to all investment priorities
- But applications encouraged under environment and resource efficiency (priority axis 4)

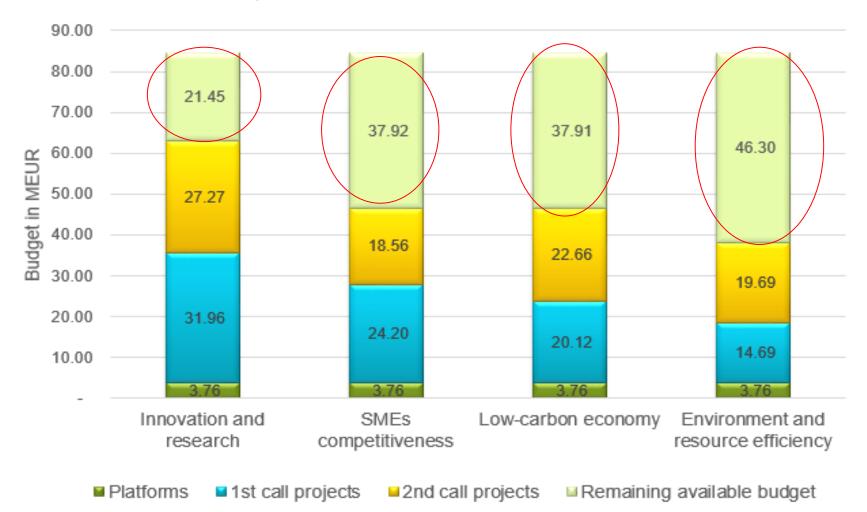
Procedure:

Online system: <u>www.iolf.eu</u>





All remaining ERDF per priority axis available



Terms of reference: recommendations

 Innovative character in particular in relation to already successful topics

Priority axis 1: - Governance of RIS3 (7 projects) - Clusters within RIS3 (6 projects) - Innovation in the health sector (4 projects)	 Priority axis 2: Internationalisation of SMEs (7 projects) Innovation capacity of SMEs in rural / peripheral regions (6 projects)
Priority axis 3: - Energy efficiency in buildings (10 projects) - Urban mobility (7 projects)	Priority axis 4: - Circular economy (6 projects)

Terms of reference: recommendations

- Applications tackling under represented topics encouraged: financial instruments, renewable energy or water management
- Applications encouraged under Priority axis 4
 Environment & Resource Efficiency
- Involvement of regions not already represented encouraged (annex 1 of the terms of reference)



REMINDER ON ASSESSMENT

Selection procedure



2-step procedure

1. Eligibility assessment: fulfilment of technical requirements

2. Quality assessment: two-step qualitative evaluation

Detailed description in the programme manual (section 5.3)

Eligibility principles



- Technical yes or no process
- No correction possible after submission
- Only eligible applications are further assessed



Eligibility checklist



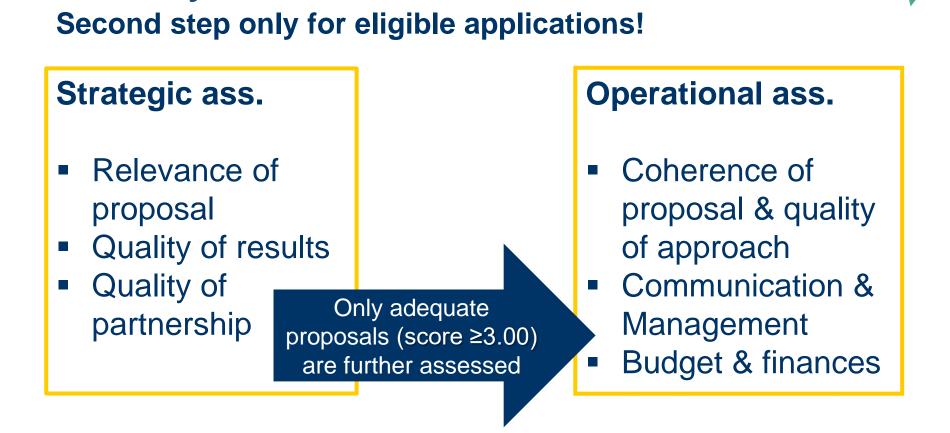
- Is your application complete (partner declarations, support letters)?
- Is the application filled in according to instructions?
- ✓ Is it in English?
- ✓ Are all partner declarations:
 - Signed and dated
 - With name of partner identical to application form
 - With stated amount covering at least the amount of partner contribution in application
 - With no amendments to the standard text

Eligibility checklist



✓ Are all support letters:

- Attached to the application form
- Signed and dated by relevant organisation (check the country-specific list!!)
- With name of partner(s) identical to application form
- With no amendments to the standard text
- Are at least 3 countries of which 2 are EU members involved and financed by Interreg Europe?
- ✓ Are at least half of the policy instruments addressed Structural Funds programmes?



Decision by monitoring committee.

Quality assessment

 Only projects reaching at least an overall adequate level (≥3.00) are recommended for approval (with conditions) to the monitoring committee



Assessment provisional timing

July – August 2017	Eligibility check
September – November 2017	Quality assessment
End 2017	Decision & notification
Early 2018	Fulfilment of conditions
Early 2018	Effective start date of projects



LESSONS LEARNT

Eligibility



One NO disqualifies whole project \rightarrow no assessment!

- High rate of ineligibility (29.4%)
- Main causes of ineligibility:
 - Letters of support (missing or incorrect)
 - Partner declaration (incorrect amount lower than necessary!)

Make sure all documents are provided and correct. Don't prepare them at the last minute!





Lessons learnt integrated in the third call application pack:

- Improved instructions in the application pack: Warning messages included in different documents
- Full online application & improved functionalities: Compulsory documents to be uploaded on iOLF & automatic generation of annexes



Topic addressed (Criterion 1):

- Too broad scope / topic poorly described
- Not in line with priority axis
- Not reflected in all the policy instruments addressed

Check approved projects at: <u>http://www.interregeurope.eu/discover-projects/</u>



Policy instruments (Criterion 1):

- Not precisely defined in the AF (e.g. indication of the specific priority addressed)
- Misunderstanding for Structural Funds (instrument indicated not the Operational / Cooperation programme)

Check country-specific pages for list of policy-relevant bodies for Structural Funds programmes at: http://www.interregeurope.eu/in-my-country/



Policy relevance of partners (Criterion 3):

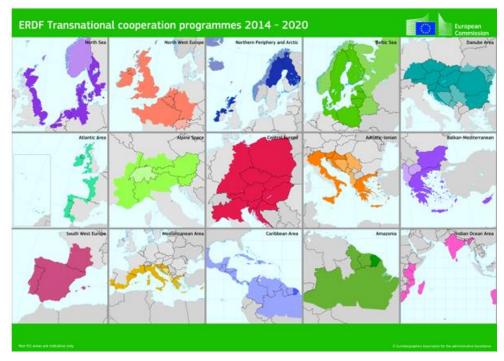
- No direct involvement of bodies responsible for the policy instrument addressed
- No clear policy relevance of the partners involved: involvement in the policy-making process & capacity to influence the policy instrument
 - \rightarrow Letter of support is not sufficient

Dedicated question in section B.2 of the application form



Geographical features (Criterion 3)

Coverage limited to transnational areas



Go beyond transnational area!

Quality: clarification

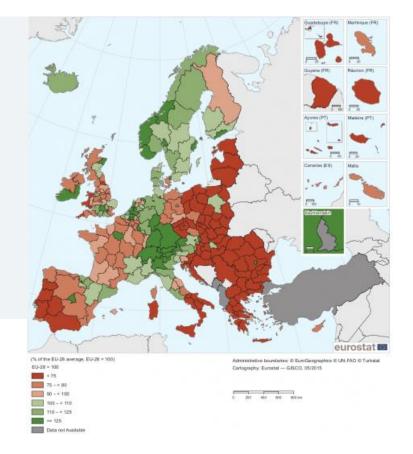


Mixing more and less developed regions (GDP) (Criterion 3):

'More and less developed regions', what does it mean?

The EC <u>Cohesion policy</u> aims at reducing disparities across regions in Europe. Interreg Europe contributes to this aim by encouraging regions with GDP per capita lower than 75% of the EU-28 average (less developed regions) to work with regions whose GDP per capita is higher (transition regions - GDP per capita between 75% and 90% of the EU-28 average – and more developed regions - GDP per capita above 90% of the EU-28 average). For more information, please check the <u>map</u> provided by the European Commission.

Mix more and less developed regions (GDP)



Quality: justification



Multiple involvement (Criterion 3):

 Involvement in numerous applications very demanding and not recommended. Multiple involvement should be justified.

Be **strategic**: select only the most relevant project(s) for your region



CONCLUSION



Fairness and equal treatment principles

- Application Form = the **only basis** for assessment
- same information requested from all
- same technical requirements for all (e.g. text limits)
- Application form has to be self-explanatory: additional information / clarification not possible after submission

Importance of the application form

A Project Summary

B.1 Partners

B.2 Policy Instruments (definition and context, territorial context, partner relevance, stakeholders)

Workplan

C.1 – C.5 Project Description (story, issue addressed, objectives, approach, communication strategy,)

C.6 Expected results and outputs

C.7 Horizontal principles

C.8 Management

D.1 Phase 1 (per semester)

D.2 Phase 2

E Project Budget

F Annexes

See demo version of the application form in PDF: http://www.interregeurope. eu/fileadmin/user_upload/d ocuments/2017-02-16_AF_3rd_call_demo_ver sion.pdf



✓ Read the programme manual

- ✓ check the assessment criteria (eligibility & quality)
- ✓ Be specific, topic addressed needs to be focussed & reflected in policy instuments

✓ Start from the needs

 ✓ Involve policyrelevant partners

✓ Take the learning process seriously

 ✓ <u>Communication</u> serves your project

 ✓ first activities, then budget planning!

Useful links



Programme manual

www.interregeurope.eu/help/programme-manual/

Application pack

www.interregeurope.eu/apply/

Online application/ reporting system

www.iolf.eu/

Interreg Europe community

www.interregeurope.eu/account/dashboard/

Project development videos

<u>http://www.interregeurope.eu/projects/project-development/</u>



European Union | European Regional Development Fund



Thank you!

Questions welcome



Interregeurope